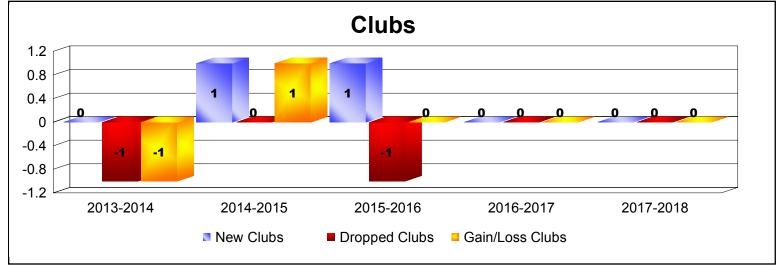
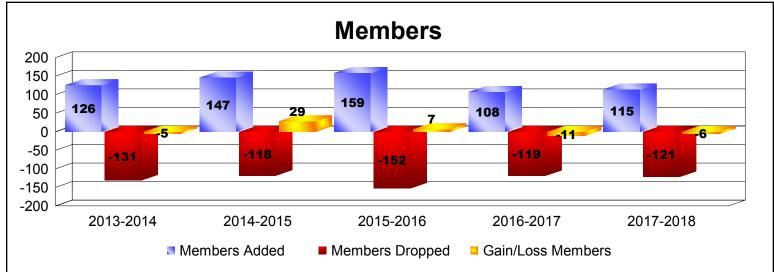
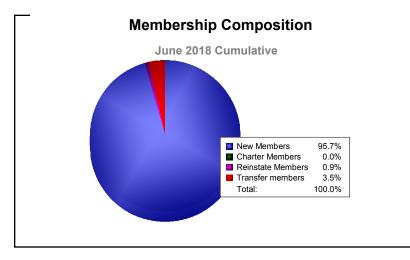
District 110BZ

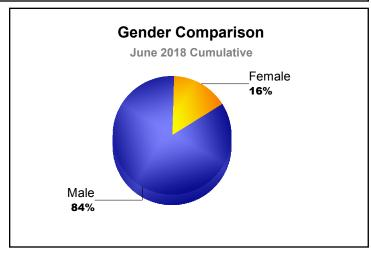
As of June 2018 Cumulative

Year	New Clubs	Dropped Clubs	Gain/ Loss Clubs	New Members	Charter Members	Reinstate Members	Transfer Members	Total Member Added	Total Members Dropped	Gain/ Loss Members
2013-2014	0	-1	-1	112	0	5	9	126	-131	-5
2014-2015	1	0	1	112	20	5	10	147	-118	29
2015-2016	1	-1	0	126	21	11	1	159	-152	7
2016-2017	0	0	0	100	0	5	3	108	-119	-11
2017-2018	0	0	0	110	0	1	4	115	-121	-6
Average	0	0	0	112	8	5	5	131	-128	3









MBR0065 Page 1 of 1 8/27/2018 9:22:33AM